

Santa Barbara Police Department Compstat March 2021

*Data may be skewed due to COVID 19 Santa Barbara City Council declared emergency proclamation on March 17th, 2020

Santa Barbara Police Department

March 2021 CompStat Executive Summary

Part 1 Crimes	January-21	February-21	March-21
Homicide	1	0	1
Rape	2	4	2
Robbery	6	5	10
Aggravated Assault	34	30	38
Residential Burglary	10	12	5
Commercial Burglary	9	12	13
Burglary/Theft from Vehicle	49	41	52
Grant Theft Auto	19	23	19
Other Theft	111	101	114
Arson	4	1	0

Gang Crimes	January-21	February-21	March-21
Gang Incidents	3	2	3
Gang Related	4	3	8

Traffic Report	January-21	February-21	March-21
Total Traffic Collisions	48	70	55
Pedestrian TC	4	6	4
Bicycle TC	10	7	11
Injury TC	30	38	37
DUI TC	14	13	3

Response Times	January-21	February-21	March-21
Priority 1 (P-3 7.0 Minutes)	5.7	6.0	6.1
Priority 2 (P-3 14.5 Minutes)	18.8	16.9	18.3
Priority 3 (P-3 30.0 Minutes)	32.3	33.2	33.1
Priority 4 (50.0 Minutes)	38.6	42.5	37.7

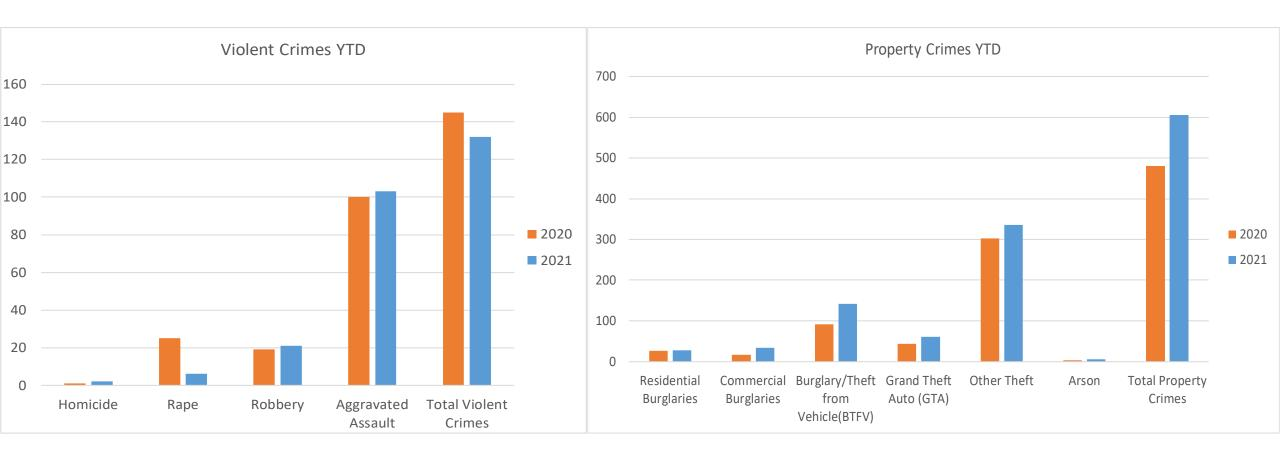
Field Activity	January-21	February-21	March-21
Felony Arrests	60	76	71
Misdemeanor Arrests	70	69	79
Cite Release	125	181	172
DUI Arrests	26	24	16
Sobering Station Admissions	1	0	1
Street Checks	149	209	240
Parking Citations*	2451	not available	5894
Traffic Cites-Department	84	219	102
Traffic Cites- Motors	45	156	32
Call Volume	2175	2291	2693
On View Activity	924	1321	1156

Use of Force	January-21	February-21	March-21
Number of UOF	12	9	8

Part 1 Crimes

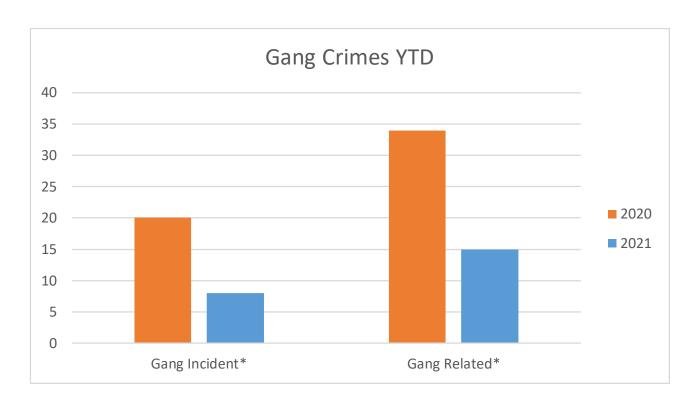
Crime Description	January-21	February-21	March-21	Percent Change	March-20	Percent Change	YTD-20	YTD-21	Percent Change
Homicide	1	0	1		0		1	2	100%
Rape	0	4	2	-50%	8	-75%	25	6	-76%
Robbery	6	5	10	100%	8	25%	19	21	11%
Aggravated Assault	35	30	38	27%	36	6%	100	103	3%
Total Violent Crimes	42	39	51	31%	52	-2%	145	132	-9%
Residential Burglaries	10	12	5	-58%	9	-44%	26	27	4%
Commercial Burglaries	9	12	13	8%	4	225%	16	34	113%
Burglary/Theft from Vehicle(BTFV)	49	41	52	27%	12	333%	91	142	56%
Grand Theft Auto (GTA)	19	23	19	-17%	15	27%	43	61	42%
Other Theft	118	103	114	11%	109	5%	302	335	11%
Arson	5	1	0	-100%	0		3	6	100%
Total Property Crimes	210	192	203	6%	149	36%	481	605	26%
Note: Data may be skewed due t	o COVID19								

Part 1 Crimes



Gang Crimes

Crime Description	January-21	February-21	March-21	Percent Change	March-20	Percent Change	YTD-20	YTD-21	Percent Change
Gang Incident*	3	2	3	50%	9	-67%	20	8	-60%
Gang Related*	4	3	8	167%	19	-58%	34	15	-56%
Note: Data may be	skewed due	to COVID19							

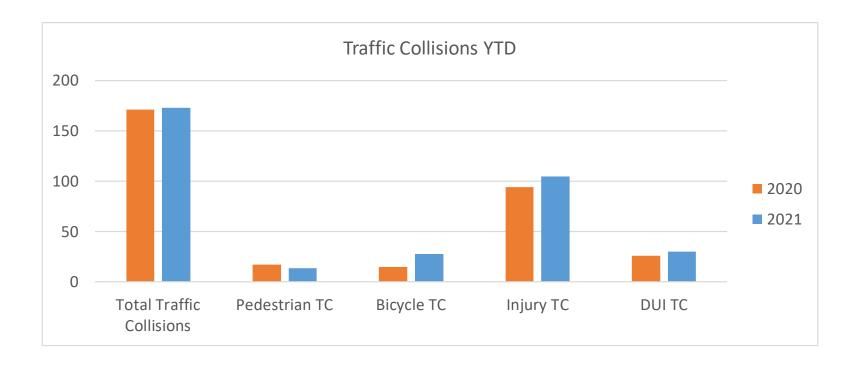


^{*}Gang Incident- Crimes committed for the benefit of the gang

^{*}Gang Related- Crimes committed by gang members but not necessarily for the benefit of the gang

Traffic Report

Traffic	January-21	February-21	March-21	Percent Change	March-20	Percent Change	YTD-20	YTD-21	Percent Change
Total Traffic Collisions	48	70	55	-21%	50	10%	171	173	1%
Pedestrian TC	4	6	4	-33%	4	0%	17	14	-18%
Bicycle TC	10	7	11	57%	2	450%	15	28	87%
Injury TC	30	38	37	-3%	25	48%	94	105	12%
DUITC	14	13	3	-77%	8	-63%	26	30	15%
Note: Data may be ske									



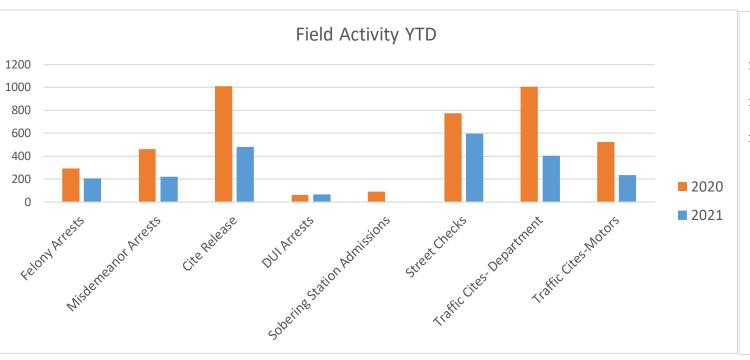
Response Times

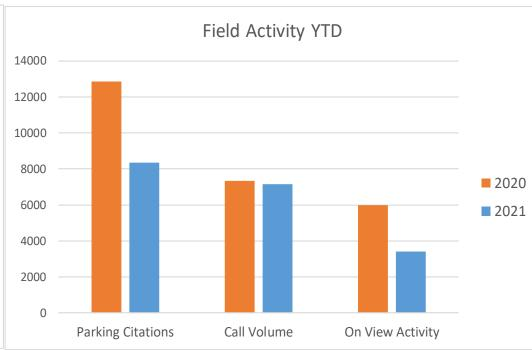
Average Respon	Average Response Times				
Priority 1	Avg Queue Time	2.1	2.5	2.4	
P3 TARGET 7.0	Avg Drive Time	3.6	3.4	3.7	
In-Progress (May result in	Avg Response Time	5.7	6.0	6.1	
injury or death)	Number of Calls	52	54	58	
Priority 2	Avg Queue Time	14.3	12.3	14.1	
P3 TARGET 14.5	Avg Drive Time	4.5	4.6	4.2	
In-Progress (May not result in	Avg Response Time	18.8	16.9	18.3	
injury or death)	Number of Calls	995	1056	1251	
Priority 3	Avg Queue Time	26.1	27.1	27.1	
P3 TARGET 30.0	Avg Drive Time	6.1	6.1	6.0	
In progress (Alarms and	Avg Response Time	32.3	33.2	33.1	
Investigations)	Number of Calls	325	390	482	
Priority 4	Avg Queue Time	31.1	34.2	30.7	
P3 TARGET 50.0	Avg Drive Time	7.5	8.3	7.0	
Cold Investigation	Avg Response Time	38.6	42.5	37.7	
Cold Investigation	Number of Calls	690	697	790	

Field Activity

Field Activity	January-21	February-21	March-21	Percent Change	March-20	Percent Change	YTD-20	YTD-21	Percent Change
Felony Arrests	60	76	71	-7%	66	8%	291	207	-29%
Misdemeanor Arrests	70	69	79	14%	93	-15%	461	218	-53%
Cite Release	125	181	172	-5%	198	-13%	1010	478	-53%
DUI Arrests	26	24	16	-33%	14	14%	59	66	12%
Sobering Station Admissions	1	0	1		19	-95%	91	2	-98%
Street Checks	149	209	240	15%	212	13%	774	598	-23%
Parking Citations	2451	not available	5894	#VALUE!	2747	115%	12860	8345	-35%
Traffic Cites- Department	84	219	102	-53%	156	-35%	1005	405	-60%
Traffic Cites-Motors	45	156	32	-79%	93	-66%	525	233	-56%
Call Volume	2175	2291	2693	18%	2244	20%	7329	7159	-2%
On View Activity	924	1321	1156	-12%	1250	-8%	5995	3401	-43%
Note: Data may be skewed due									
*Parking citations missing for Feb	due to syste	em change							

Field Activity





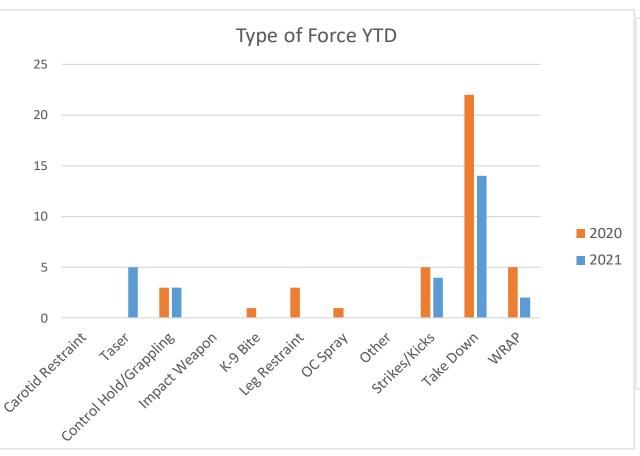
Use of Force

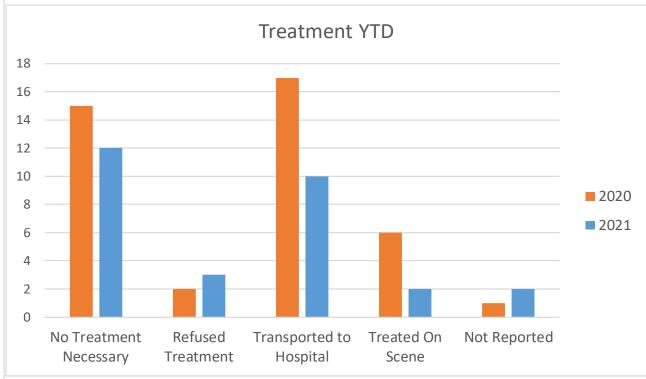
Use of Force Totals*	January-21	February-21	March-21	Percent Change	March-20	Percent Change	YTD-20	YTD-21	Percent Change
Number of UOF	12	9	8	-11%	12	-33%	41	29	-29%
Number of 148 PC/69 PC Reports	19	20	21	5%	22	-5%	89	60	-33%
Type of Force**	January-21	February-21	March-21	Percent Change	March-20	Percent Change	YTD-20	YTD-21	Percent Change
Carotid Restraint	0	0	0		0		0	0	
Taser	1	3	1	-67%	0		0	5	
Control Hold/Grappling	1	2	0	-100%	3	-100%	3	3	0%
Firearm	0	0	0		0		0	0	
Extended Range Impact Weapon	0	0	1		0		1	1	0%
Impact Weapon	0	0	0		0		0	0	
K-9 Bite	0	0	0		0		1	0	-100%
Leg Restraint	0	0	0		1	-100%	3	0	-100%
OC Spray	0	0	0		1	-100%	1	0	-100%
Other	0	0	0		0		0	0	
Strikes/Kicks	1	1	2	100%	2	0%	5	4	-20%
Take Down	7	3	4	33%	4	0%	22	14	-36%
WRAP	2	0	0		1	-100%	5	2	-60%
Treatment	January-21	February-21	March-21	Percent Change	March-20	Percent Change	YTD-20	YTD-21	Percent Change
No Treatment Necessary	6	3	3	0%	6	-50%	15	12	-20%
Refused Treatment	0	0	3		0		2	3	50%
Transported to Hospital	4	6	0	-100%	2	-100%	17	10	-41%
Treated On Scene	1	0	1		3	-67%	6	2	-67%
Not Reported	1	0	1		1	0%	1	2	100%
Grand Total	12	9	8	-11%	12	-33%	41	29	-29%
Note: Data may be skewed due to	COVID19								

^{*}Number of reports with use of force.

⁰

Use of Force





Use of Force

Percentage of Type of Force Used	March-21
Carotid Restraint	0%
Taser	13%
Control Hold/Grappling	0%
Firearm	0%
Extended Range Impact Weapon	13%
Impact Weapon	0%
K-9 Bite	0%
Leg Restraint	0%
OC Spray	0%
Other	0%
Strikes/Kicks	25%
Take Down	50%
WRAP	0%

